

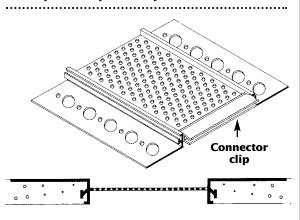
## PLASTIC **PC** COMPONENTS inc.







## 549 Series: 549, 3549, 4549, 6549



## To install

- **1** Fasten vent to joist.
- **2** Shim as necessary to maintain a level line.
- **3** Install lath **over** flanges per industry standards.

## Other notes

Vent comes in 10' (3 m) lengths for continuous application. Use supplied connector clips to join pieces together.

