Great Product Solutions...

For Stucco/Plaster, Drywall, Stone Veneer, EIFS, DEFS, Lumber/Building Material Suppliers










www.plasticomponents.com

PVC Trims for LBM...

Trims for Fiber Cement Board




Fiber Cement Board Trims

Rust free, these trims offer superior moisture management, and protection for the edges of fiber cement board.

Catalog #	Description	Pcs/box
2223	Inside/outside corner 1-1/2" x 1-1/2" (38 mm x 38 mm)	50
2232-50	'H' trim for 1/2" (13 mm) cement board systems	50
2232-516	'H' trim for 5/16" (8 mm) cement board systems	50
3550WP	Weeped casing bead w/ 2" back flange for 1/2" (13 mm) board	40
3550-516WP	Weeped casing bead w/ 2" back flange for 5/16" (8 mm) board	40
CB1050-WP	Weeped Starter Trac for 1/2" (13 mm) cement board systems	50
CB1050-516WP	Weeped Starter Trac for 5/16" (8 mm) cement board systems	50
2232-50	'Z' Flashing for 1/2" (13 mm) cement board systems	50
PCZ50	'Z' Flashing for 5/16" (8 mm) cement board systems	50





Reveals for Fiber Cement Board Trims

These white or gray reveals add an aesthetic complement to our fiber cement board trims. Add suffix G to order in gray

Catalog #	Reveal size	Board Size	Pcs/box
707-516FCT	1/2" (13 mm)	5/16" (8 mm) cement board	35
707-50FCT	1/2" (13 mm)	1/2" (13 mm) cement board	35
708-516FCT	3/4" (19 mm)	5/16" (8 mm) cement board	35
708-50FCT	3/4" (19 mm)	1/2" (13 mm) cement board	35
709-516FCT	1" (25 mm)	5/16" (8 mm) cement board	35
709-50FCT	1" (25 mm)	1/2" (13 mm) cement board	20
711-516FCT	2" (51 mm)	5/16" (8 mm) cement board	35
711-50FCT	2" (51 mm)	1/2" (13 mm) cement board	20

Easy to handle and install – your customers will look great with a rustproof job that saves time and money.



Trims for fiber cement board



GutterGuard Pro™ gutter protection...see page 8



Ultra Drain Mat™ Drainage mat, ventilation system





Plastic Components offers a variety of PVC trims and products of special interest to the lumber and building material supplier.




Colored Trims for Stone Veneer



Foundation Weep Screeds

with 3-1/2" (89 mm) flange.

Catalog #	Ground	Color	Pcs/box	
632-50	1/2" (13 mm)		35	
632-58	5/8" (16 mm)		35	
632-75	3/4" (19 mm)	White	35	
632-78	7/8" (22 mm)		30	
632-100	1" (25 mm)		25	
632-50TAN	1/2" (13 mm)		35	
632-58TAN	5/8" (16 mm)		35	
632-75TAN	3/4" (19 mm)	Tan	35	
632-78TAN	7/8" (22 mm)		30	
632-100TAN	1" (25 mm)		25	
632-50GRAY	1/2" (13 mm)		35	
632-58GRAY	5/8" (16 mm)		35	
632-75GRAY	3/4" (19 mm)	Gray	35	
632-78GRAY	7/8" (22 mm)		30	
632-100GRAY	1" (25 mm)		25	
632-50DB	1/2" (13 mm)		35	
632-58DB	5/8" (16 mm)	Dark	35	
632-75DB	3/4" (19 mm)	Brown	35	
632-78DB	7/8" (22 mm)		30	
632-100DB	1" (25 mm)		25	



Drip Edge

with 2" (51 mm) back flange.

Catalog #	Front Flange	Color	Pcs/box	
SB-50	1/2" (13 mm)		100	
SB-58	5/8" (16 mm)		100	
SB-75	3/4" (19 mm)	White	100	
SB-1	1" (25 mm)		75	
SB-15	1-1/2" (38 mm)		60	
SB-50TAN	1/2" (13 mm)		100	
SB-58TAN	5/8" (16 mm)		100	
SB-75TAN	3/4" (19 mm)	Tan	100	
SB-1TAN	1" (25 mm)		75	
SB-15TAN	1-1/2" (38 mm)		60	
SB-50GRAY	1/2" (13 mm)		100	
SB-58GRAY	5/8" (16 mm)		100	
SB-75GRAY	3/4" (19 mm)	Gray	100	
SB-1GRAY	1" (25 mm)		75	
SB-15GRAY	1-1/2" (38 mm)		60	

Over Window/Door Drip Edges

Our drip edges are *the PVC trims* to choose for extreme moisture conditions. Designed for use over window or door openings, their sloped front edges move moisture out and away from the wall assembly.





Drip Edge


with 3" (76 mm) back flange.

Catalog #	Front Flange	Color	Pcs/box	
SB-EMT75	3/4" (19 mm)		100	
SB-EMT1	1" (25 mm)	White	75	
SB-EMT15	1-1/2" (38 mm)		60	
SB-EMT75TAN	3/4" (19 mm)		100	
SB-EMT1TAN	1" (25 mm)	Tan	75	
SB-EMT15TAN	1-1/2" (38 mm)		60	
SB-EMT75GRAY	3/4" (19 mm)		100	
SB-EMT1GRAY	1" (25 mm)	Gray	75	
SB-EMT15GRAY	1-1/2" (38 mm)		60	





Ultra Drain Mat






Ultra Drain Mat[™] Fabric backed drainage mat and ventilation system. Durable 2-ply polymer.

 Catalog # Thickness
 Roll size
 Rolls/pallet

 UDM-25
 .25" (6 mm)
 39" x 61.5'
 18

For Lumber, Building Mater

Drip Edges/End Caps



Window/Door Arch Drip Edge

WDA series Head flashing for doors and windows with 3-1/2" (89 mm) back flange.

Catalog #	Bottom Flange	Pcs/box	
WDA-75	3/4" (19 mm)	30	
WDA-1	1" (25 mm)	30	
WDA-1125	1-1/8" (29 mm)	30	
WDA-15	1-1/2" (38 mm)	30	



End Caps for WDA Drip Edges Complements our window/door drip edge. 3" back flange. Bottom flange varies.

Catalog #	Bottom Flange	Sets/box	
WDEC3-1	1" (25 mm)	25	
WDEC3-15	1-1/2" (38 mm)	25	
WDEC3-2	2" (51 mm)	25	

Flashing



Roof Rake Drip Edge Flashing

Protects roof eave from water intrusion. Works as a termite shield. For variable pitch, uneven or contoured roof lines.

Catalog #	Fascia Flange	Pcs/box
SBRF-75	3/4" (19 mm)	100
SBRF-1	1" (25 mm)	75
SBRF-15	1-1/2" (38 mm)	60
SBRF-2	2" (51 mm)	50



Window/Door Drip Edge

Door or window drip edge for 3/16" (5 mm) finishes.

Catalog #	Bottom Flange	Pcs/box	
SB-75	3/4" (19 mm)	100	
SB-1	1" (25 mm)	75	
SB-15	1-1/2" (38 mm)	60	



End Caps for SB Drip Edges Complements our window/door drip edge. 2" back flange. Bottom flange varies.

Catalog #	Bottom Flange	Sets/box
WDEC2-1	1" (25 mm)	25
WDEC2-15	1-1/2" (38 mm)	25
WDEC2-2	2" (51 mm)	25



Z Trim

5/8" (16 mm) molding for T1-11 siding.

/box
0
0
0
0
0



Heavy Duty Deck Flashing

3-1/2" back flange, 1-1/2" horizontal flange, and 1/2" (13 mm) lip.

Catalog #	Color	Pcs/box	
SBZ-150DF	White	30	
SBZ-150DFGR	Gray	30	
SBZ-150DFT	Tan	30	



Z Flashing for Floor Line 1/2" (13 mm) drip edge with 3" (76 mm) back flange.

Catalog #	Board Dimension	Pcs/box	
SBZ-50	for 1/2" (13 mm) board	30	
SBZ-58	for 5/8" (16 mm) board	30	
SBZ-75	for 3/4" (19 mm) board	30	
SBZ-78	for 7/8" (22 mm) board	30	



ial Retailers



Vents



Continuous Soffit Vents

3/8" reveal with multiple vent options.

Catalog #	Vent area	Pcs/box	
300	2-5/8" (67 mm)	50	
301	1-3/4" (44 mm)	50	
3300	3" (76 mm)	35	
4300	4" (102 mm)	35	
6300	6" (152 mm)	30	



Round Mini Louver Vents White


Catalog #	Diameter	Pcs/box	
PC-MLV2	2" (51 mm)	100	
PC-MLV3	3" (76 mm)	100	
PC-MLV4	4" (102 mm)	50	



Foundation Vent for Siding

White, 32 sq. in. air flow per lineal foot.

Catalog #	Dimension	Pcs/box	
PC401	16-1/2" (42 cm)	12	
	x 9-1/4" (23.5 cm)		



Sill Wedge

Water management product designed to provide positive slope at window sill. Window frame sits on sloped sill wedge and directs moisture towards the face of the moisture barrier where it drains out the bottom of the system.

Catalog #	Width	Pcs/box	
SW-3-78	3" (76 mm)	30	
SW-5-78	5" (127mm)	30	



IN BOX™ Low Profile, Recessed Electrical Box

for vertical installations on new siding. One-piece, weatherproof in use. Installs in the wall for good looks and time-savings. Cover protrudes just 1/8" from wall.


Catalog #	Cover Color	Pcs/box	
PCDBVS1C	Clear	4	
PCDBVS1W	White	4	





Plastic Components manufactures a variety of PVC trims and products of special interest to the lumber and building material supplier. Visit our website to see our entire line... www.plasticomponents.com Since 1969, Plastic Components has manufactured plastic trims and accessories that meet the requirements of the construction industry. We are the originators of many innovative trims – corner beads, control joints, vents, slip joints, reveals, and more – for exterior insulated finish systems (EIFS), direct applied (DEFS), stucco and drywall. *Visit our website <u>www.plasticomponents.com</u> to see our complete product line.*


PVC Trims for Drywall...



"J" Bead


Drywall "J" Bead with tapered face return. Back flange: 1" (25 mm) Front return: 1/2" (13 mm)

Catalog #	Board Thickness	Pcs/box	
200X-25	1/4" (6 mm)	75	
200X-38	3/8" (10mm)	50	
200X-50	1/2" (13 mm)	50	
200X-58	5/8" (16 mm)	50	
200X-75	3/4" (19 mm)	50	



Shadow Mold/"Z"Mold Usable with 1/2" or 5/8" sheathing.

Catalog #	Reveal Width	Pcs/box
202	1/2" (13 mm)	50
203	3/4" (19 mm)	50
204	1" (25 mm)	50



Fillable "J" Bead

Fillable "J" Bead with 1-1/16" (27 mm) perforated flange.

Catalog #	Board Thickness	Pcs/box	
201-50	1/2" (13 mm)	50	
201-58	5/8" (16 mm)	50	
201-78	7/8" (22 mm)	50	




Fillable "L" Bead Fillable "L" Bead with 1-1/16" (27 mm) perforated flange.

Catalog #	Board Thickness	Pcs/box	
221-50	1/2" (13 mm)	50	
221-58	5/8" (16 mm)	50	



Trim Tab 1-1/16" (27 mm) perforated flange.

224 1/2" (13 cm) 50 224-58 5/8" (16 mm) 50	Catalog #	Board Thickness	Pcs/box	
224-58 5/8" (16 mm) 50	224	1/2" (13 cm)	50	
	224-58	5/8" (16 mm)	50	



Reverse "L" Bead

Fillable mudding flange with extra-wide return flange. Eliminates taping where vertical and horizontal planes meet.

210 50	Catalog #	Pcs/box	
	210	50	



Half Round 3/4" Bullnose

Catalog #	Bullnose Description	Pcs/box	
207	3/4" (19 mm)	50	
207-58	3/4" (19 mm)	50	







Bullnose Corner Bead with 3/4" (19 mm) radius

Catalog #	Flange Dimension	Pcs/box
208	5/8" (16 mm)	50
208H	1" (25 mm)	50
208HI	1" (25 mm) offset flange	50



Bullnose Arch

with one slotted leg

Catalog #	Flange Dimension	Pcs/box
208A	5/8" (16 mm)	50
208HA	1" (25 mm)	50
208HIA	1" (25 mm) offset flange	e 50

Our PVC drywall trims combat rust and protect interior corners and edges from damage. Better than metal – these high-impact resistant PVC trims eliminate static electricity and rust. They also deliver straight, clean corners and a non-rusting paintable surface.





Bullnose Inside Corner Bead

 Catalog #
 Pcs/box

 208-IC
 50



Splayed Bullnose Corner Bead Catalog # Description Pcs/box



Corner Bead for drywall

Catalog	# Flange Dimension	Pcs/box
209	1-1/4 x 1-1/4 (32mm x 32 mm)) 100
209-XL	1-5/8 x 1-5/8 (41mm x 41 mm)) 100



Arch Corner Bead for drywall with one slotted flange

 Catalog #
 Flange Dimension
 Pcs/box

 209-A
 1-1/4 x 1-1/4 (32mm x 32 mm)
 100



208-135 135° outside corner bead 50

90° Inside Corner Bead

 Catalog #
 Flange Dimension
 Pcs/box

 209-IC
 1-1/4 x 1-1/4 (32mm x 32 mm)
 100



Splayed Corner Bead

 Catalog #
 Description
 Pcs/box

 209-135
 135° outside corner bead
 100



Aesthetic Drywall Reveal

For 1/2" (13 mm) or 5/8" (16 mm) drywall. Other reveal widths and 'F' series also available. Contact us...

Catalog #	Reveal Width	Pcs/box	
225	1/2" (13 mm)	30	
226	1" (25 mm)	35	
227	3/4" (25 mm)	35	



Control Joint with inverted "V" expansion joint. 1/16" (2 mm) finish with removable tape.

Catalog #	"V" Dimension	Pcs/box	
PL093	1/2" (13 mm)	60	
PL093-75	3/4" (19 mm) wide "V"	30	



Sheathing Slip Joint For any sheathing material. Opens from 1-1/4" to 1-3/4" (32 mm to 44 mm).

Catalog #	Board Thickness	Pcs/box	
DW500-50	1/2" (13 mm)	15	
DW500-58	5/8" (16 mm)	15	



Control Joint


Surface mount with removable tape.

Catalog #	Pcs/box	
2027-16	60	



Great Product Solutions

GutterGuard™ Pro Snap-on Protection for Gutters





Plastic Components' heavy-duty gutter protection system keeps gutters free of debris and offers EASY, SNAP-ON INSTALLATION. NO TOOLS!

No leaf buildup...Prevents "tiger striping" · Fits 5" gutters · Class A Fire Rating

Gutter Protection System

Catalog #	Size	Color	Pcs/box	
GGP5000	5" (127 mm)	White	13	
GGP5000T	5" (127 mm)	Tan	13	
GGP5000DB	5" (127 mm)	Dark Browr	n 13	
GGP5000G	5" (127 mm)	Gray	13	





Snaps into place. Unaffected by NO FASTENERS! cold or heat







Gutter Clutter Gone!™ Retail Marketing Program



Since 1969

from your friends at



